


Topple Guardrail

Designed to segregate pedestrians and protect them from the danger of toppling bulk goods, the Topple Guardrail is a robust solution that offers excellent levels of protection in multiple height variations.

This fully modular system can be tailored to suit both high and low-level storage areas, while the proven fork-impact protection of the ForkGuard is included as standard.







MEMAPLEX

Ultimate strength polymer

created from an exclusive composition of the most sophisticated polyolefins and rubber additives, expertly blended for unequalled strength and flexibility.

Advanced Engineering Molecular

reorientation during manufacturing creates a unique built-in memory that enables the guardrail to fully recover following impacts.

Revolutionary

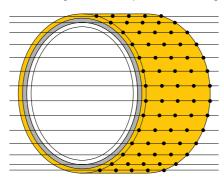
strengthening core

Central impact

absorption zone

 Outer UV stabilised colour layer

3-Layered Material





Suitability

Application




Suitable for pedestrians

Unrivalled recovery through a unique built-in memory that allows the guardrail to flex, cushion and reform repeatedly upon impact, saving vast amounts in guardrail and vehicle repairs.

Huge return on investment from incident prevention and downtime avoidance as guardrails, vehicles, floors and equipment do not need replacing or repair.

Features and benefits



Ultra-low maintenance material is chemical and water resistant, non-corrosive, non-scratch and self coloured so no repainting, rusting, flaking or corrosion.



Self coloured and UV stabilised for continued visibility and long lasting aesthetics with no repainting.



Exclusive modularity allows rails and posts to be replaced in-situ without removing adjacent guardrail sections.



Ergonomic design with no sharp edges.



Food safe, wipe-clean, water resistant surface.



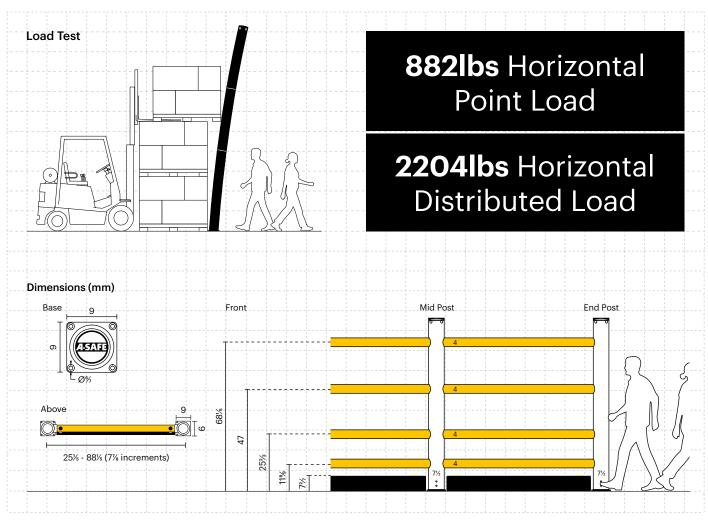
Environmentally friendly and 100% recyclable.



Zinc nickel, electrophoretic coating on base plates as standard, provides advanced protection against corrosion damage.



Technical Information



Post Options

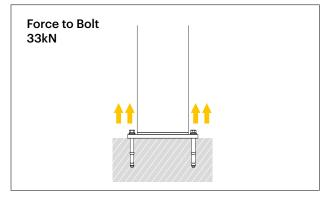


Rail Options

Standard Yellow	Standard Black
RAL 1007*	RAL 9005*
PANTONE 7548*	PANTONE Black

Color Combinations

*Please note that the RAL and PANTONE colors listed are the closest match to standard A-SAFE colors, but may not be exact matches of the actual product color and should be used for guidance only.



Impact Test		
End Post Max Energy (Joules) - 90°	6,900	
Mid Post Max Energy (Joules) - 90°	6,900	

Material Properties	MEMAPLEX"
Temperature Range	14°F to 122°F
Ignition Temperature	698°F to 734°F
Flash Point	662°F to 698°F
Toxicity	Not Hazardous
Chemical Resistance	Excellent - ISO/TR 10358
Weathering Stability (Grey Scale)	5/5*
Light Stability (Blue Wool Scale)	7/8**
Static Rating (Surface Resistivity)	1015 - 1016 Ω
Hygiene Seals	No

^{*} Weathering scale 1 is very poor and 5 is excellent



^{**} Light stability scale 1 is very poor and 8 is excellent